

Your electric bill - Aug 2019 for the period August 1, 2019 to August 31, 2019

WAYS TO SAVE: FIND TIPS AND PROGRAMS THAT HELP

Learn more at atlanticcityelectric.com/WaysToSave

Account number:
Your service address:
Bill Issue date: Oct 8, 2019

Summary of your charges

Balance from your last bill \$31,676.15 Your payment(s) - thank you \$31,676.15— Balance forward as of Oct 8, 2019 \$0.00 New electric charges \$30,059.55 Total amount due by Sep 27, 2019 \$30,059.55

Find helpful storm preparation and power outage information at atlanticcityelectric.com

Si recibe un aviso de suspensión, puede solicitar una copia de ese aviso en español, llamando al departamento de atención al cliente, lunes a viernes de las 7 am a las 7 pm, a 800-642-3780.

If you or someone residing at your residence uses life-sustaining equipment powered by electricity, please let us know by contacting our Customer Care team. We have an emergency notification service to provide advance notice of planned service outages and forecasted severe weather events to customers enrolled in this program. In order to sign up for these notifications, you must complete a certification form, which is available on our website at atlanticcityelectric.com/emenp.

How to contact us

Visit atlanticcityelectric.com

 Customer service (Mon-Fri, 7am - 7pm)
 1-800-642-3780

 TTY English
 1-800-852-7897

 TTY Spanish
 1-866-658-7714

 Electric emergencies & outages (24 hours)
 1-800-833-7476

 ¿Problemas con la factura?
 1-800-642-3780

Please tear on the dotted line below. Invoice Number:

Return this coupon with your payment made payable to Atlantic City Electric

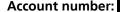
Account number
Total amount due by Sep 27, 2019

\$30,059.55

Amount Paid:

PO BOX 13610 PHILADELPHIA PA 19101

հրմրդեմնեիմ||||նվլիրնկ||իմիվնր||կնոլիրեմիմիվիվն



Details of your Electric Charges

Annual General Service Primary - service number Electricity you used this period

, ,	•				
Meter Number Energy Type	Current <u>Reading</u>	Previous <u>Reading</u>	Multiplier	Total <u>Use</u>	Total for Billing
99A084876402 Use (kWh)	Aug 31 011149 (actual)	Aug 1 011015 (actual)	1200	160800	160815
Demand (kW)	0.809 (actual)		1200	970.80	971.28
Demand (kVAR)	0.643 (actual)		1200	771.60	771.84

Minimum kW demand 856.51

Load Factor: 22.25% Power Factor: 78.29%

The "Total for Billing" column represents data from Interval pulses, which is utilized for billing purposes.

Your next meter reading is scheduled for October 1, 2019

Delivery Charges: These charges reflect the cost of bringing electricity to you. Current charges for 31 days, **summer rates in effect.**

Capacity/Transmission Peak Load Contribution 757.95 / 773.64

How we calculate this charge	Amount(\$)
	768.96
971.28 kW X \$9.1140042 per kW	8,852.25
	310.22
160815 kWh X \$0.0002920 per kWh	46.95
160815 kWh X \$0.0018050 per kWh	290.27
160815 kWh X \$0.0001600 per kWh	25.73
160815 kWh X \$0.0119330 per kWh	1,919.01
160815 kWh X \$0.0058360 per kWh	938.51
160815 kWh X \$0.0004170 per kWh	67.06
	971.28 kW X \$9.1140042 per kW 160815 kWh X \$0.0002920 per kWh 160815 kWh X \$0.0018050 per kWh 160815 kWh X \$0.0001600 per kWh 160815 kWh X \$0.0119330 per kWh 160815 kWh X \$0.0058360 per kWh

Page 2 of 3

Electronic Check Conversion

Account number:

160815 kWh X \$0.0016210- per kWh

Zero Emission Certif (ZEC)
Charge 160815 kWh X \$0.0042650 per kWh

Your electric bill for the period **August 1, 2019 to August 31, 2019**

260.68-

685.88

Total Electric Delivery Charges

EDIT Credit 5 Yr - kWh

13,644.16

Supply Charges (Hourly Priced Service): These charges reflect the cost of producing electricity for you.

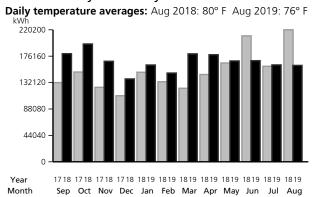
Type of charge	How we calculate this charge	Amount(\$)
Transmission Service		
Charge	971.28 kW X \$3.9473375 per kW	3,833.97
Reliability Must Run		
Transmission Surcharge	160815 kWh X \$0.0036500 per kWh	586.97
Basic Generation Service	160815 kWh X \$0.0765612 per kWh	12,312.19
Total Electric Supply Cha	16.733.13	

Community Solar Credit:

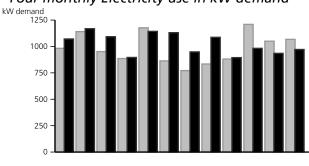
Type of charge	How we calculate this charge	Amount(\$)
CNM Credit: AN ABC		
01G	10000 kWh x \$0.031774- per kWh	317.74-
Total Community Solar	317.74-	
-		

Total Electric Charges - Annual General Service Primary 30,059.55

Your monthly Electricity use in kWh



Your monthly Electricity use in kW demand



 Year
 1718
 1718
 1718
 1819
 1819
 1819
 1819
 1819
 1819
 1819
 1819
 1819
 1819
 1819
 1819
 1819
 1819
 1819
 1819
 1819
 1819
 1819
 1819
 1819
 1819
 1819
 1819
 1819
 1819
 1819
 1819
 1819
 1819
 1819
 1819
 1819
 1819
 1819
 1819
 1819
 1819
 1819
 1819
 1819
 1819
 1819
 1819
 1819
 1819
 1819
 1819
 1819
 1819
 1819
 1819
 1819
 1819
 1819
 1819
 1819
 1819
 1819
 1819
 1819
 1819
 1819
 1819
 1819
 1819
 1819
 1819
 1819
 1819
 1819
 1819
 1819
 1819
 1819
 1819
 1819
 1819
 1819
 1819
 1819
 1819
 1819
 1819
 1819
 1819
 1819
 1819
 <td